
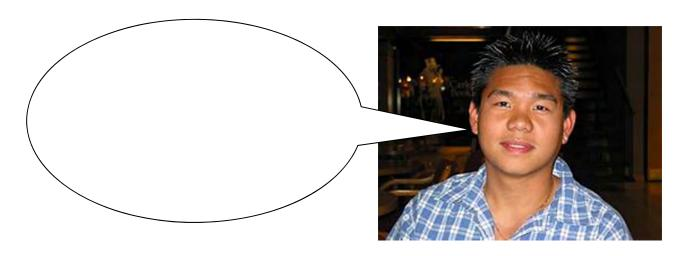
Name _____ Date ____







"Hello my name is Hamid. What's yours?"

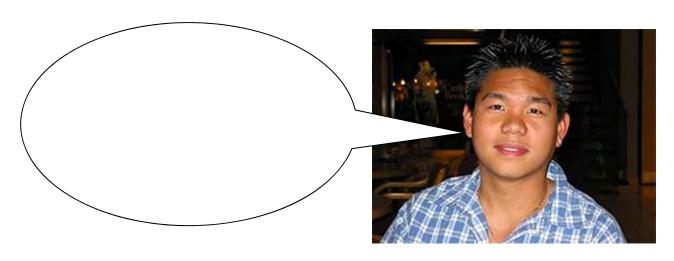


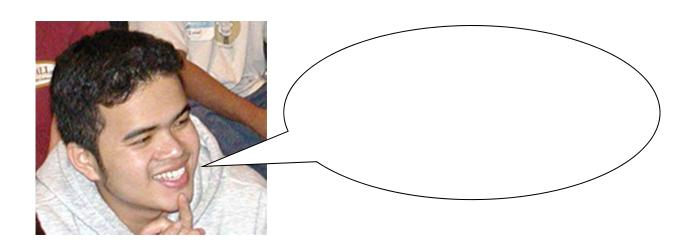


"I go to college but I also work in Burger King at the weekend. What about you? Do you go to work?"


Name _____ Date ____





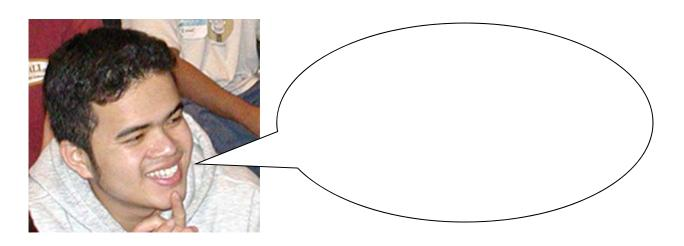


"What do you like doing in your free time?"




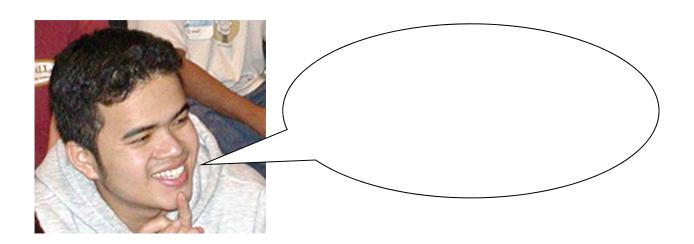
Name _____ Date ____





"I like to travel, watch T.V. and walk my dog."








"He's called Mailu.

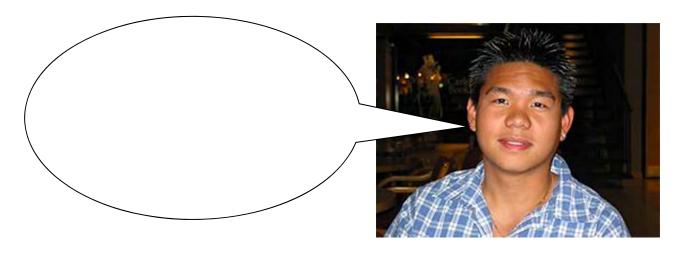
Do you have any

animals?"





"No, my little sister is frightened of animals. Do you have any brothers or sisters?"



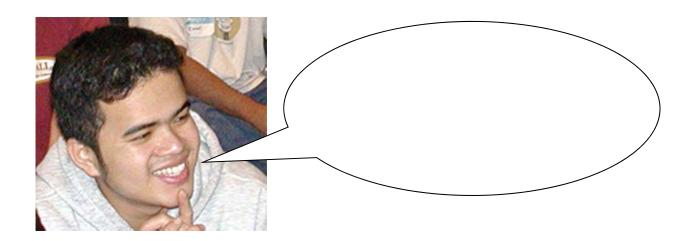




"Yes, I have a younger brother and sister. They are twins."

"Maybe I'll see you around college.
Nice chatting to you."






Name _____ Date ____





Name _____ Date ____





Name _____ Date ____



"I work in the Library at Croydon College! What are you learning at college?"

"What's your dog called?"

"Thanks, it was nice chatting to you too."

"In my free time I play football and learn sign language. What about you?"

"I am learning to be a doctor."

"Yes, I have two younger sisters. Do have any other brothers or sisters?"

"Hi, my name is Josh. Do you work or are you still at college?"

Co					•	
, · ~			1	•	\sim	-
	 ,—	•	_			

Name	Date	



Now answer the questions



What is my name?	
Where do I work every weekend?	
What do I like doing in my free tim	e?
Do I have any animals?	
Where do I go to College?	
What am I learning to be?	
Do I have any brothers or sisters?	

Teaching notes



This resource covers many aspects of E1 ESOL – speaking, listening and reading and can be used in a variety of ways.

Ideas include

- Match the speech bubble on page 8 to the blank bubbles on pages 1-5. (With or without the picture clues on pages 6-7)
- Use the completed dialogue for paired speaking practice.
- Use the pictures separately (p6-7) as general discussion prompts.
- Finish the exercise by asking student to complete page 9.
- As an extension students could make up their own speech for the blank bubbles on page 1-5.

Also suitable for Entry 1 literacy.

To obtain an editable Word version of this resource: upload and share your own resources at www.skillsworkshop.org THANK YOU